

# PHILLIP RESEARCH SDN BHD

**199001007125 (198695-X)** B-18-6, Megan Avenue II, No 12, Jalan Yap Kwan Seng, 50450 Kuala Lumpur. Tel No: 03-2783 0300

# **Morning Pole Position**

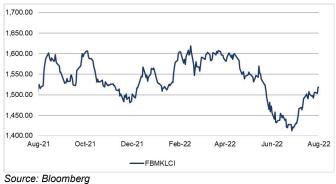
# | 18<sup>th</sup> August 2022 |

# All market data as at previous trading day

					 ~	~	-
Ν	Ла	rket	ind	dices			

Market indic	es				FBMKLC
Indices	La	st Dail	y chg	YTD chg%	
Local					1,700.00
FBM KLCI	1,518.	16	-0.62	-3.15	1,650.00
FBM Emas	10,743.	84	-5.69	-5.00	-
FBM Syariah	10,900.	24	-1.67	-11.11	1,600.00
FBM Small Ca	p 14,486.	61	0.65	-8.08	1,550.00
FBM ACE	4,949.1	26	-19.02	-22.90	1,500.00
F4G BM	872	2.8	-0.5	-0.85	
F4G BMS	905.	06	-0.34	-7.89	1,450.00
Funds Flows			Net B	uy (MYR'm)	1,400.00 Aug-21
Local Institution	ns*			-170.3	
Local Retails*				+17.0	
Foreign*				+153.3	
Foreign					Market Tu
Dow Jones	33,980.	32	-171.69	-6.49	Vol (m shr
S&P 500	4,274.		-31.16	-10.33	
Nasdaq	12,938.		-164.43	-17.30	
FTSE	7,515.		-20.31	1.78	- Ton & Vali
Hang Seng	19,922.4		91.93	-14.85	
Nikkei	29,222.		353.86	1.50	HARIA
Shanghai Cl	3,292.		14.64	-9.54	MAYBANK
Strait Times	3,262.		8.97	4.45	PBBANK
			0.01		- TOPGLOV
Currencies					KLK
BNM Middle F	Rate	Last D	aily chg	YTD %	
(5pm)					Top 5 Gai
USD / MYR		1680	0.0020		
GBP / MYR		4081	0.0319		
JPY100 / MYR		3142	-0.0203		
EUR/MYR	4.5	5457	0.0174	-3.57	
SGD / MYR	3.2	2350	-0.0019	4.85	AIM
CNY / MYR	0.6	6594	0.0017	0.72	SMTRACK
AUD / MYR	3.1	1135	-0.0169	2.87	
Bond Yield M	lovements				Top 5 Los
		Yield	Daily	Change (bp	ANZO
MGS	3- year	3.49			+2 XOX
	10- year	3.96			+1 KUCHAI
GII	3- year	3.52			+1 FOCUS
	10- year	4.00			0 DOLMITE
UST	2- year	3.28			+3
	10- year	2.89			+7 Top 5 DB
Commodities	S				CHINHIN
	L	_ast	Dail		MICROLN
			chạ		TOCEAN
CPO (3 <sup>rd</sup> mont	1		-75.00		– LEECORP
Brent (1 <sup>st</sup> mont		5.33	0.6		FERAME
Cald (anat)	4 70	1.00	44.0	n n n n n n n n n n n n n n n n n n n	

# **FBMKLCI** and statistics



#### urnover

2,723	
1,907	
	2,723 1,907

Top 5 Value	Last	Daily chg %	Value (MYR m)
HARTA	1.740	-1.69	261.770
MAYBANK	8.970	0.00	77.199
PBBANK	4.650	0.00	66.585
TOPGLOV	0.860	2.99	61.639
KLK	23.000	2.40	53.604

Top 5 Gainers	Last	Daily chg %	Value (MYR m)
PHB	0.015	200.00	1.757
MNC	0.015	50.00	0.000
MPCORP	0.020	33.33	0.028
AIM	0.115	27.78	0.038
SMTRACK	0.050	25.00	0.856

Top 5 Losers	Last	Last Daily chg %	
ANZO	0.010	-33.33	0.005
XOX	0.015	-25.00	0.036
KUCHAI	1.470	-20.11	0.484
FOCUS	0.020	-20.00	0.022
DOLMITE	0.020	-20.00	0.006

	+7	Top 5 DBT	Value	Volume	Price
			(MYR m)	(m shares)	(MYR)
		CHINHIN	4.937	1.039	5.270
Daily	Daily	MICROLN	0.600	7.149	0.600
chg	<u>chg %</u>	TOCEAN	0.275	1.500	2.360
-75.00		LFECORP	2.000	34.000	0.095
0.60	0.63	EFRAME	0.135	3.867	0.515
-14.62	-0.82				

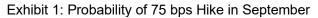
Gold (spot) 1,761.23 Source: Treasury.gov, Bursa and BNM

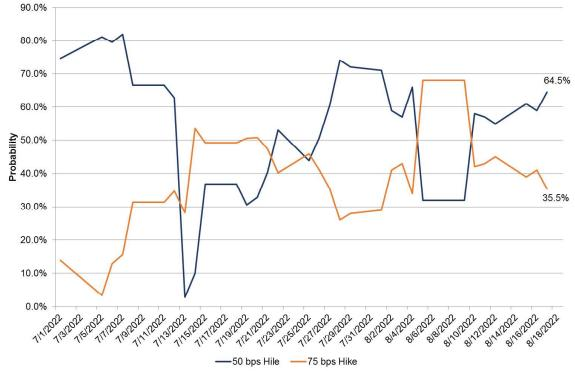
# **Market Pulse**



Source: Chart created using tradingview.com's tools, PRSB

The KLCI erased earlier session gains as it ended marginally lower at 1518.16 pts with -0.62 pts (-0.04%) compared to the previous day's session. Similarly, the U.S. market fell across the board after the minutes of Fed July's meeting indicated policy makers will remain on a tightening path, but some are getting a little nervous if they could end up going too hard and may end up needing to reverse the course eventually. However, the minutes may not have sounded as dovish as some investors had hoped, resulting in little change to the probability of a rate hike for the September meeting after the inflation data was released (Exhibit 1).





Source: CME FEdWatch, compiled by PRSB

As we mentioned on 11<sup>th</sup> August 2022, we believe a single month of data is unlikely to fundamentally change the monetary policy outlook materially (Exhibit 2) while keeping in mind that the minutes released are taken before July's strong job data and slowed inflation. In the meantime, U.S. retail sales remained largely unchanged in July, mainly dragged by falling gasoline prices and fewer purchases of new cars and trucks.

FOMC	Rate Hike (%)	FF Upper Limit	QT (USD b)		
4/5/2022	+0.50	1.00			
15/6/2022	+0.75	1.75	47.5		
27/7/2022	+0.75	2.50	47.5		
	Jackson Hole Economic Symposium				
21/9/2022	+0.50	3.00	95		
	No FO	No FOMC			
2/11/2022	+0.25	3.25	95		
8/11 Mid-term Election					
14/12/2022	+0.25	3.50	95		
1/2/2023	+0.25	3.75	95		

Exhibit 2: Fed Monetary Path

Source: CME FedWatch, compiled by PRSB

As the market tries to digest Fed actions and also ahead of the 25th–27th August Jackson Hole symposium, and also with the BeDaiHe meeting seems to be over, all eyes are now on whether Hu Chunhua will be promoted to Standing Committee in November (Exhibit 3). If yes, then Xi's power will

be a challenge and thus uncertainties to China's economy and also geopolitical risks. Markets will closely monitor the situations over the next one to two weeks. We, thus anticipate markets to be volatile as some investors would opt for profit taking activity as KLCI has been trending uptrend for the past several weeks. Hence, we anticipate the KLCI to decline today as it has formed the Shooting Star Candlestick pattern, indicating a slower momentum. Technically, the Index may test the immediate support at 1,508.49 pts and may fall lower to 1,489.47 pts. We set the resistance level at 1,535.59 pts. Our picks in Exhibit 4.



# 19th CPCC Politburo



Source: Various, compiled by PRSB

Exhibit 3: Can Xi Skips Hu Chunhua

Exhibit 4: Our Picks					
Company	Ticker	Rating	Price (MYR)	TP (MYR)	Upside (%)
Fundamental					
Bermaz Auto	BAUTO MK	Buy	1.82	2.45	34.62
Guan Chong	GUAN MK	Buy	2.52	2.78	10.32
Technical					
Genting Malaysia	GENM MK	Outperform	3.02	3.21	6.29
IHH Healthcare	IHH MK	Outperform	6.50	7.00	7.69
Kawan Food	KFB MK	Buy	2.08	2.19	5.29
Matrix Concept	MCH MK	Outperform	2.24	2.57	14.73
Ta Ann	TAH MK	Outperform	3.87	4.64	19.90
Telekom	T MK	Outperform	5.90	6.28	6.44
QL Resources	QLG MK	Outperform	5.06	5.77	14.03
CB Industrial Product Holding	CB MK	Buy	1.40	1.76	25.71
Opcom Holdings	OHB MK	Buy	0.860	1.24	44.19
KSL Holdings	KSL MK	Outperform	0.815	0.96	17.79
Gamuda	GAM MK	Outperform	3.82	4.30	12.57
Chin Well Holdings	CWH MK	Outperform	1.72	2.00	16.28
Supercomnet Technologies	SCT MK	Buy	1.37	1.73	26.28
Kelington Group	KGRB MK	Buy	1.37	1.71	24.82
Pentamaster Corporation	PENT MK	Buy	4.01	5.26	31.17
AME Elite Consortium	AME MK	Buy	1.64	2.03	23.78
ETF		-			
MyETF Dow Jones U.S. Titans 50	METFUS50 MK	Buy	USD 1.89	USD 2.21	16.70
MyETF MSCI SEA Islamic Dividend	MEMMID MK	Buy	0.8	0.85	5.62
Principal FTSE ASEAN 40 Malaysia ETF	CIMBA40 MK	Buy	1.65	1.80	9.36
TradePlus HSCEI Daily (-1x) Inverse Tracker	HSCEI1XI MK	Buy	2.18	2.35	7.80
TradePlus NYSE FANG+ Daily (-1x) Inverse Tracker	FANG1XI MK	Buy	1.58	1.86	17.72

Source: Bursa, Bloomberg, PRSB, price as of 17<sup>th</sup> August 2022

# Malaysian news highlights

## • Malaysia aims to learn from Thailand in push for medical use of cannabis.

Malaysia plans to learn from the cannabis policy of neighbouring Thailand in its effort to legalise use of the drug for medical purposes, a health ministry official said on Wednesday (Aug 17), in a country where possession can bring the death penalty now. The comments came after the Thai health minister said he would meet his Malaysian counterpart during a meeting of APEC health ministers next week where Thailand will showcase its work in legalising medicinal marijuana. With a tradition of using cannabis to calm pain and fatigue, Thailand legalised medicinal marijuana in 2018, becoming in June the first Asian nation to decriminalise cultivation of marijuana and its consumption in food and drink. (Source: The Edge Markets)

# Global news highlights

• US Consumers Show Signs of Resilience Despite Raging Inflation.

Retail sales excluding a price-induced drop in gas station receipts and a drop in motor vehicle purchases rose a better-than-expected 0.7% in July, Commerce Department data showed Wednesday. Building-materials outlets, electronics and appliances stores and online merchants were among those with firm gains in receipts before adjusting for inflation. (Source: <u>Bloomberg</u>)

• Fed Officials Saw Need to Slow Rate-Hike Pace 'At Some Point'.

"As the stance of monetary policy tightened further, it likely would become appropriate at some point to slow the pace of policy rate increases while assessing the effects of cumulative policy adjustments on economic activity and inflation," according to minutes of the Federal Open Market Committee's July 26-27 meeting released Wednesday in Washington. (Source: <u>Bloomberg</u>)

• London rents spike the most since 2017 after supply shortage.

London rents rose the most in about five years as demand for rentals continued to exceed the supply of properties, exacerbating cost-of-living pressures on tenants in one of the world's priciest capitals. Private rental prices in London grew 2.1% in the year to July. While that's the lowest in England, the capital is quickly catching up with an acceleration in rents charged since the start of the year, according to the Office for National Statistics. (Source: <u>The Edge Markets</u>)

#### • European Energy Prices Soar on Summer Crisis, Winter Gloom.

European energy prices are surging as a scorching summer boosts demand while natural gas supplies from Russia remain limited. The focus is also shifting to how the region will withstand winter demand shocks. Coal prices soared to a record as utilities increasingly burn the fuel to fill in gaps left by reduced supply of gas from Moscow. Benchmark gas futures gyrated wildly, gaining as much as 5.1% after settling close to a record high on Tuesday. (Source: <u>Bloomberg</u>)

#### • China's Fiscal Income Drop Narrows, Land Sales Keep Plunging.

General public revenue in the first seven months of this year was 12.5 trillion yuan (\$1.8 trillion), 9.2% less than a year ago, according to a statement by the Ministry of Finance published Wednesday. That was an improvement from the 10.2% fall in the first half of the year, and it would have risen 3.2% if not for tax rebates, the ministry said. (Source: <u>Bloomberg</u>)

# **Corporate news**

#### • RM1.6b funding approved for Petronas vendors as of July.

Petroliam Nasional Bhd's (Petronas) Vendor Financing Programme (VFP) is said to have continued to make positive impact on the industry, with more than 260 applications and RM1.6 billion worth of funding approved as of July. Petronas head of strategic programme and licensing of group procurement Natrah Mohd Tahir said the VFP was mooted to assist oil and gas service equipment (OGSE) vendors adversely affected by the oil price crisis back in 2018 — in securing

working capital and improving their cash flow to sustain their businesses. (Source: <u>The Edge</u> <u>Markets</u>)

# • Sime Darby expects 'tough' FY23 amid rising inflation, supply chain issues.

Sime Darby Bhd expects financial year ending June 30, 2023 (FY23) to be tough in the face of continuing headwinds from the Covid-19 pandemic, rising inflation and supply chain issues, said group chief executive officer Datuk Jeffri Salim Davidson. "I see more headwinds than in the past because inflation is 'rearing its head', interest rates are rising and borrowing costs are also rising, which may dampen consumer sentiment," he said at Sime Darby's financial results briefing for the fourth quarter ended June 30, 2022 (4QFY22) held virtually on Wednesday (Aug 17). (Source: <u>The Edge Markets</u>)

## • Sime Darby aims for higher electric vehicle sales.

Sime Darby Bhd expects electric vehicle (EV) sales to increase from the current 3,000 units sold as at June 30, 2022, which contributed a mere 4.5% of its motor division revenue, according to Sime Darby Motors managing director Andrew Basham. "The organisations we are working with are trying to ramp up the production of the EV cars, so we will see the selling number of the EV cars increase in the next financial year, especially in Hong Kong", said Basham, without disclosing any forecasts. He said about half of all cars sold in the global market will be EVs by 2030. (Source: <u>The Edge Markets</u>)

# • KLK 3Q net profit drops 29% to RM558 mil.

Kuala Lumpur Kepong Bhd's (KLK) net profit for the third quarter ended June 30, 2022 (3QFY22) slipped 28.78% to RM558.27 million, from RM783.94 million a year earlier, due to the absence of a disposal gain from an associate in the year before. In a Bursa Malaysia filing on Wednesday (Aug 17), KLK said the group's 3QFY22 pre-tax profit would be 20.4% higher at RM753.7 million against last year's RM626.1 million, if the fair value surplus of RM324.3 million on the disposal of Aura Muhibah Sdn Bhd was excluded from 3QFY21. Quarterly revenue rose 34.58% to RM6.96 billion from RM5.17 billion as its plantation segment reported a substantial increase in profit, driven by higher crude palm oil (CPO) selling prices, which rose 41%, as well as a 41% increase in palm kernel selling prices. (Source: The Edge Markets)

# **Regional company reports**

# NetLink NBN Trust – Residential connections normalising.

- Q23 revenue and EBITDA were within expectations, at 25/27% of our FY23e forecasts. Revenue rose 4.8%, supported by a sharp rebound in diversion revenue. Central office remains a drag as customers surrender more equipment space.
- Residential fibre connections rose 5,598 in 1Q23 (1Q22: +2,292). Last year was impacted by lockdowns and movement restrictions.
- Interest rate risk is well hedged, with 76% of the debt fixed at 1% until May 2026. Regulatory
  review of fibre prices is ongoing. Recent inflationary pressures and higher interest rates are
  positives. The planned capital expenditure (or regulated asset base) and WACC under
  consideration will be higher.

# Sembcorp Industries - Conventional and Renewable Energy lift 1H22 profits.

- 1H22 profit ahead of our expectations, at 99% of FY22e as Conventional Energy and Renewable Energy beat. One-off hedging gain of \$92mn also lifted overall profits.
- Renewables profit continues to grow, +217% YoY lifted by performance in key markets and new acquisitions. Its gross renewables capacity stands at 7.1GW as at 1H22.
- Management continued to guide for a stronger 2H22, despite this, we expect energy

#### DISCLAIMER

Legal and Regulatory Notices (Electronic Communications) © 2018 PRSB.

#### Important disclosures

This research report is strictly confidential and has been prepared for information purposes only by Phillip Research Sdn Bhd ("PRSB"), a subsidiary of Phillip Capital Holdings Sdn Bhd ("PCH") and is meant for circulation to its clients and clients of other subsidiaries companies of PCH particularly Phillip Mutual Berhad ("PMB"), Phillip Capital Management Sdn Bhd ("PCM"), Phillip Wealth Planners Sdn Bhd ("PWP") and Phillip Capital Sdn Bhd ("PCSB") (collectively refer to as Phillip Group other licensed intermediaries ("PGOLI")) only or such other persons as may be deemed eligible to receive such research report, information or opinion contained herein. Neither the publication/communication nor any portion hereof may be reprinted, distributed, sold, resold, redistributed, copied, reproduced, published, republished, displayed, posted or transmitted in any form or media or by any means without the written consent of PRSB.

The policy of PRSB is to only publish research that is impartial, independent, clear, fair, and not misleading. Analysts never receive compensation from companies they cover. Regulations or market practice of some jurisdictions/markets prescribe certain disclosures to be made for certain actual, potential or perceived conflicts of interests relating to a research report as below. This research disclosure is for your information only and does not constitute any recommendation, representation or warranty. Absence of a disclosable position should not be taken as endorsement on the validity or quality of the research report or recommendation.

To maintain the independence and integrity of PRSB's research, PGOLI activities such as fund management, dealing in securities (restricted to unit trust and private retirement scheme), dealing in derivatives, clearing for derivatives, financial planning and research business lines are distinct from one another. This means that PRSB is not part of and does not report to any of PGOLI. Accordingly, PGOLI does not supervise nor control the activities of PRSB's research analysts. PRSB's research analysts report to the Head of Research, who in turn report to PRSB's senior management.

PRSB and PGOLI have in place internal controls designed to manage conflicts of interest that may arise as a result of PGOLI engaging in fund management, dealing in securities (restricted to unit trust and private retirement scheme), dealing in derivatives, clearing for derivatives, financial planning and PRSB activities. Some examples of these controls include: the use of information barriers and other information controls designed to ensure that confidential information is only shared on a "need to know" basis and in compliance with PRSB and PGOLI's Chinese Wall policies and procedures; measures designed to ensure that interactions that may occur among PRSB's research personnel, fund management, dealing in securities (restricted to unit trust and private retirement scheme), dealing in derivatives, clearing for derivatives, and financial planning, PGOLI's financial product issuers and PRSB's research analysts do not compromise the integrity and independence of PRSB's research.

Neither analysts nor their household members/associates/may have a financial interest in, or be an officer, director or advisory board member of companies covered by the analyst unless disclosed herein. In circumstances where an analyst has a pre-existing holding in any securities under coverage, those holdings are grandfathered and the analyst is prohibited from trading such securities up to the date of the publication of this research report.

Unless specified otherwise, PRSB did not receive investment banking/non-investment banking income from, and did not manage/co-manage a public offering for, the listed company during the past 12 months, and it does not expect to receive investment banking compensation from the listed company within the coming three months. Unless mentioned otherwise, PRSB does not own a material disclosable position, and does not make a market, in the securities.

We hereby certify that the views expressed in this research report accurately reflect our views about the securities and/or the issuers and that no part of our compensation were or will be directly or indirectly related to the specific recommendation or views contained in this report or to any investment banking relationship with the subject company covered in this report (for the past one year) or otherwise any other relationship with such company which leads to receipt of fees from the company except in ordinary course of business of

the company. We hereby confirm that our analyst(s) has/have not been placed under any undue influence, intervention or pressure by any person(s) in compiling this research report. This report is prepared without any intention to raise, lower or maintaining the price of the securities covered or to induce the recipient to buy or sell the securities covered. In addition, our analyst(s) included herein attest that he/she/they was/were not in possession of any material, non-public price sensitive information regarding the subject company at the time of publication of the report. Save from the disclosure below (if any), we are not aware of any material conflict of interest.

Key to PRSB investment ratings:

Equity:

BUY: Total stock return (including dividends) expected to exceed 20% annually;

O-PF: Total expected return below 20% annually but exceeding market return;

U-PF: Total expected return positive but below market return;

SELL: Total return expected to be negative.

For relative performance, we benchmark the 12-month total forecast return (including dividends) for the stock against the 12-month forecast return (including dividends) for the market on which the stock trades.

ETFs (Criteria applies to rating assignments from 16th December 2019):

STRONG BUY: Total return (including dividends) expected to exceed 20% annually;

BUY: Total expected return below 20% but exceed 5% or then 1-year rate, whichever is higher;

SELL: Total return of not more than 5% or then 1-year rate, whichever is higher.

The ratings are based on the forecast total return (including dividends) over the next 12 months. Funds:

The rating a mathematical scoring system that include risks (standard deviation, Sharpe Ratio) and returns (1-year, 3-year, 5-year and consistency)BUY: Total return (including income distribution) is positive and above peers' average while risk factors are low;

O-PF: Total return is positive and above peers' average but has higher risk factors; SELL: Total return is negative.

For a history of the recommendations and price targets for companies mentioned in this report, as well as company specific disclosures, please write to: Phillip Research Sdn Bhd, B-18-6, Block B Level 18, Megan Avenue II, 12 Jalan Yap Kwan Seng, 50450 Kuala Lumpur, Malaysia.

The information, opinions and estimates herein are not directed at, or intended for distribution to or use by, any person or entity in any jurisdiction where doing so would be contrary to law or regulation or which would subject PRSB and/or its associate companies to any additional registration or licensing requirement within such jurisdiction. The information and statistical data herein have been obtained from sources we believe to be reliable. Such information has not been independently verified and we make no representation or warranty as to its accuracy, completeness or correctness. Any opinions or estimates herein reflect the judgment of PRSB at the date of this publication/communication and are subject to change at any time without notice. Where any part of the information, opinions or estimates contained herein reflects the views and opinions of a sales person (include but not limited to Financial Planners and Marketing Representative or a non-analyst), such views and opinions may not correspond to the published view of PRSB. This is not a solicitation or any offer to buy or sell. This publication/communication is for information purposes only and does not constitute any recommendation, representation, warranty or guarantee of performance. Any price target given in the report may be projected from one or more valuation models and hence any price target may be subject to the inherent risk of the selected model as well as other external risk factors. This is not intended to provide professional, investment or any other type of advice or recommendation and does not take into account the particular investment objectives, financial situation or needs of individual recipients. Before acting on any information in this publication/communication, you should consider whether it is suitable for your particular circumstances and, if appropriate, seek professional advice, including tax advice. PRSB, and PGOLI do not accept any responsibility and cannot be held liable for any person's use of, or reliance on the information and opinions contained herein. To the extent permitted by applicable securities laws and regulations, PRSB accepts no liability whatsoever for any direct or consequential loss arising from the use of this publication/communication or its contents. Where the publication does not contain ratings, the material should not be construed as research but is offered as factual commentary. It is not intended to, nor should it be used to form an investment opinion about the non-rated companies.

Subject to any applicable laws and regulations at any given time, PRSB, PGOLI and their respective affiliates or companies or individuals connected with PRSB may have used the information contained herein before publication and may have positions in, may from time to time purchase or sell or have a material interest in any of the securities mentioned or related securities, or may currently or in future have or have had a business or financial relationship with, or may provide or have provided investment banking, capital markets and/or other services to, the entities referred to herein, their advisors and/or any other connected parties. As

a result, investors should be aware that PRSB, PGOLI and/or their respective affiliates or companies or such individuals may have one or more conflicts of interest. Regulations or market practice of some jurisdictions/markets prescribe certain disclosures to be made for certain actual, potential or perceived conflicts of interests relating to research reports. Details of the disclosable interest can be found in certain reports as required by the relevant rules and regulation. Disclosures therein include the position of PRSB and PGOLI only. Unless specified otherwise, PRSB did not receive any compensation or other benefits from the subject company covered in this publication/communication.

The analysts/contributors to this publication/communication may be employed by any relevant PGOLI entity, which is different from the entity that distributes the publication/communication in the respective jurisdictions.

PRSB, PGOLI and/or its officers, directors and employees, may, to the extent permitted by applicable law and/or regulation, deal as principal, agent, or otherwise, or have long or short positions in, or buy or sell, the securities, commodities or instruments, or options or other derivative instruments based thereon, of issuers or securities mentioned herein. PGOLI may also act as market maker or liquidity provider (within the meaning of applicable regulations in the UK) in the financial instruments of the issuer. Where the activity of market maker is carried out in accordance with the definition given to it by specific laws and regulations of the US or other jurisdictions, this will be separately disclosed within the specific issuer disclosures.

Investors should not consider this report as only a single factor in making their investment decision and, as such, the report should not be viewed as identifying or suggesting all risks, direct or indirect, that may be associated with any investment decision. PRSB produces a number of different types of research product including, among others, fundamental analysis and quantitative analysis; recommendations contained in one type of research product may differ from recommendations contained in other types of research product, whether as a result of differing time horizons, methodologies or otherwise. PRSB and PGOLI publishes research product in a number of different ways including the posting of product on the PGOLI portals and/or distribution directly to clients. Different groups of clients may receive different products and services from the research department depending on their individual requirements.

Figures presented herein may refer to past performance or simulations based on past performance which are not reliable indicators of future performance. Where the information contains an indication of future performance, such forecasts may not be a reliable indicator of future performance. Moreover, simulations are based on models and simplifying assumptions which may oversimplify and not reflect the future distribution of returns. Any figure, strategy or index created and published for illustrative purposes within this report is not intended for "use" as a "benchmark".

Certain securities are subject to fluctuations in exchange rates that could have an adverse effect on the value or price of, or income derived from, the investment.

With respect to Fixed Income Research: Recommendations fall into two categories: tactical, which typically last up to three months; or strategic, which typically last from 6-12 months. However, trade recommendations may be reviewed at any time as circumstances change. 'Stop loss' levels for trades are also provided; which, if hit, closes the trade recommendation automatically. Prices and yields shown in recommendations are taken at the time of submission for publication and are based on either indicative Bloomberg, Reuters or PGOLI prices or yields at that time. The prices and yields shown are not necessarily those at which the trade recommendation can be implemented.

The securities described herein may not have been registered under the US Securities Act of 1933 (the '1933 Act'), and, in such case, may not be offered or sold in the US or to US persons unless they have been registered under the 1933 Act, or except in compliance with an exemption from the registration requirements of the 1933 Act. Unless governing law permits otherwise, any transaction should be executed via PhillipCapital Group entity in your home jurisdiction.